# sorahealthy



### THE SLEEP-FRIENDLY LIGHT THAT LOOKS AS GOOD AS IT FEELS

We designed Soraa HEALTHY™ lamps with our unique Soraa ZEROBLUE™ technology, which means your body recognizes the time for sleep as nature intended. Evenings are more restful, your body relaxes, and sleep comes more easily.

#### SORAA ZEROBLUE TECHNOLOGY

Soraa HEALTHY lamps have no blue content in the spectrum (as opposed to just dimming the light and producing a warmer tone) so there is no overexposure to blue light in the evening which can negatively impact our sleep cycles and longer-term health.

Soraa's patented ZEROBLUE technology advances LED science by creating an emitter of high-quality white light without blue radiation. Based on Soraa's world leading violet LEDs, Soraa combines an engineered mix of green and red phosphors to produce a spectrum with a wide gap in the blue range.

Soraa HEALTHY lamps not only provide circadian-health benefits of no blue content to support better sleep and healthy environments, but they also retain a beautiful, white light quality, making these lamps functional for any space.

#### **FLICKER**

Soraa lamps demonstrate low levels of flicker in both dimmed and undimmed states.

#### THERMALLY COMPATIBLE

Suitable for use in fully enclosed fixtures, subject to the maximum heatsink temperature limits stated in this data sheet. A list of qualified enclosed fixtures can be found at www.soraa.com/resources. Soraa lamps are designed to safely turn down in any thermal environment not conducive to minimum airflow or proper ventilation.

#### **ELECTRICALLY COMPATIBLE**

Works with trailing edge and leading edge phase cut dimmers. A list of compatible dimmers and transformers can be found at <a href="https://www.soraa.com/resources/compatibility.">www.soraa.com/resources/compatibility.</a>

### **BR30** 15W

HIGH COLOR QUALITY, ENCLOSED FIXTURE COMPATIBLE LED LAMP FOR USE IN BR30 COMPATIBLE DOWNLIGHTS AND OTHER INDOOR AND OUTDOOR APPLICATIONS

OUTPUT RANGE	650 lumen
BEAM ANGLE	120°
COLOR METRICS	CCTs: 2700K Color Rendering CIE Metrics: CRI 80, R9 90
APPLICATION	Halogen replacement for applications that require low or no blue in the spectrum












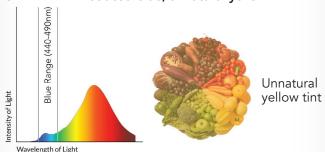


#### ZEROBLUE WITH 100% VISUAL APPEAL

#### STANDARD LED - large blue peak



#### SLEEP LED - reduced blue, unnatural yellow



#### SORAA ZEROBLUE LED - soft white light with no blue



## soraahealthy

#### LIFETIME AND WARRANTY

Rated lifetime to L70: 25,000 hours Warranty: 3 years or 25,000 hours whichever comes first Detailed warranty information available at: soraa.com/resources/legal

#### **LOCATION RATING**

Suitable for damp locations Not rated for use in wet locations, should not be exposed to liquid water (including condensation).

#### **OPERATING TEMPERATURE**

Minimum: -40° C (ambient)

Typical: 115° C - 120° C (lamp base) Maximum: 125° C (lamp base)

#### **ELECTRICAL SPECIFICATIONS**

Wattage: 15W

Voltage: 120V +/- 12V Frequency: 50/60 Hz Power Factor: 0.95 Dimmability: <20% Flicker Index: < 0.08 Percent Flicker: <30%

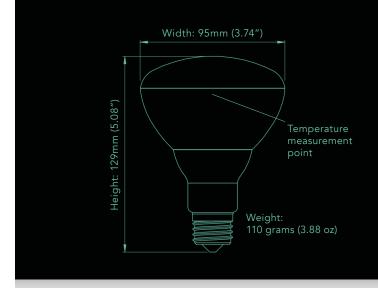
#### **CERTIFICATIONS**

UL/CUL

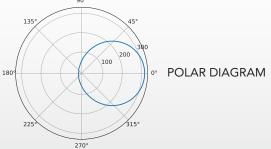
FCC Title 47 Part 15B

R









RoHS  CULUS ROHS	180° POLAR DIAGRAM
	270°

Model Number	Product Code	CCT (K)	Total Flux (Lm)	Beam Angle (°)	Halogen Equiv (W)**	Efficacy (Lm/W)	CRI/R9	White Point (McA)
HEALTHY SERIES								
SH-BR30-15-27-01-X2	09984	2700	650	120°	50	48	80 / 90	3

\*Specifications are at stable warm operating conditions (25°C ambient) \*\*Energy Star Minimum CCT = Correlated Color Temperature CRI = Color Rendering Index (Ra-8) White Point = White Point Accuracy in McA step

Soraa HEALTHY lamps are available in the following form factors: A60 - A19 - BR30 - MR16 - GU10 https://www.soraa.com/products/lamps